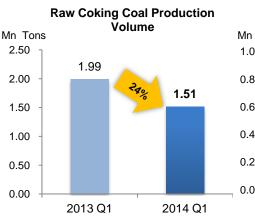


首銅福山資源集團有限公司 SHOUGANG FUSHAN RESOURCES GROUP LIMITED

Investor Relations Contact: Shougang Fushan Resources Group Limited Tel: (+852) 2586 0807 Email: ir@shougang-resources.com.hk

HKEX : 00639



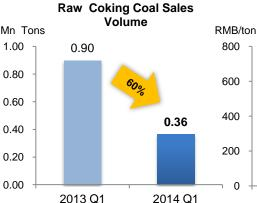
Clean Coking Coal Production

Volume

5%

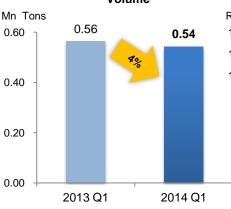
0.66

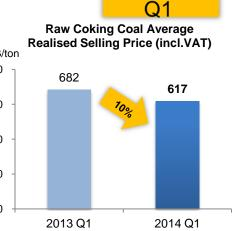
2014 Q1



www.shougang-resources.com.hk

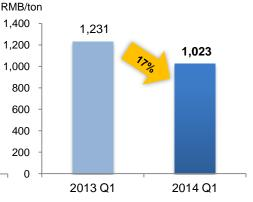
Clean Coking Coal Sales Volume





2014

Clean Coking Coal Average Realised Selling Price (incl.VAT)



Notes: Average Realised Selling Price (incl.VAT) of raw coking coal and clean coking coal was RMB609/ton and RMB1,034/ton for Q4,2013 of the company.

Q1 Sector Overview

2013 Q1

0.63

Steel Sector:

Mn Tons

0.80

0.60

0.40

0.20

0.00

From January to March, 2014

- •Total crude steel production was 202.699million tons, YOY growth by 2.4%;
- •Total daily crude steel production was 2.252 million tons, YOY growth by 5.6%;
- •Total steel production was 261.41 million tons, YOY growth by 5.3%;
- (Source: National Bureau of Statistics of P.R.China)

Coal Sector:

From January to March, 2014

- •National coal production was 858.0 million tons, declined 0.03% YOY;
- •Railway coal transportation was 589.0 million tons, YOY growth by 0.3%;
- •Main port coal shipments were 163.448 million tons, YOY growth by 6.6%;
- •Coal import was 83.96 million tons, YOY growth by 5.1%;
- •Coking coal import was 12.9699 million tons, declined 24.5% YOY.

(Source: NDRC, P.R.China, Chinacoal.gov.cn website etc.)